

29-31 Richland St. Kingsgrove. Sydney NSW 2208 Australia

Phone: 02 9554 9600 | Fax: 02 9554 9433

enquiries@domuslighting.com | www.domuslighting.com

Installation Manual

ALICE

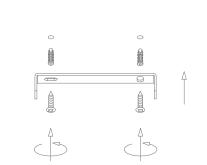
| Order Code | Product Code | Description | |
|------------|----------------|-------------------------|--|
| 31300 | ALICE-PNDT-AMB | E27 amber glass pendant | |
| 31301 | ALICE-PNDT-CLR | E27 clear glass pendant | |
| 31302 | ALICE-PNDT-GRY | E27 grey glass pendant | |

Thank you for purchasing your new ALICE pendant, Please take the time to read and understand the instruction sheet below. Failure to do so may void warranty.

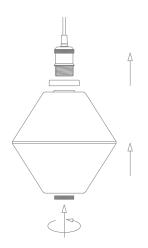
Specifications

| Voltage: | 240V | Power: | Max 40W Incandescent | IP Rating: | 20 |
|-------------------|---------------|--------|----------------------|------------|----|
| | | | Max 20W CFL | | |
| | | | Max 20W LED | | |
| Paguiros: F27 lam | n notingluded | | | | |

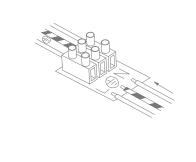
Requires: E27 lamp, not included.

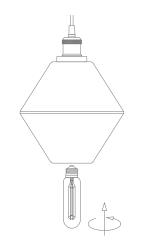
















- **Note:** -The lamp must be installed by professional electrician
 - -Ensure the power supply is switched off before fitting this product
- -Do not touch the lamp when in use
- -Keep away from hot steam and corrosive gas